Baseline characteristics and disease burden in patients in the International Paroxysmal Nocturnal Hemoglobinuria Registry

Hubert Schrezenmeier,¹ Petra Muus,² Gérard Socié,³ Jeffrey Szer,⁴ Alvaro Urbano-Ispizua,⁵ Jaroslaw P. Maciejewski,⁶ Robert A. Brodsky,⁷ Monica Bessler,⁸ Yuzuru Kanakura,⁹ Wendell Rosse,¹⁰ Gus Khursigara,¹¹ Camille Bedrosian,¹¹ and Peter Hillmen¹²

¹Institute of Clinical Transfusion Medicine and Immunogenetics, German Red Cross Blood Transfusion Service Baden-Württemberg-Hessen, and Institute of Transfusion Medicine, University of Ulm, Germany; ²Radboud University Medical Centre, Nijmegen, The Netherlands; ³Hôpital Saint-Louis and Institut National de la Santé et de la Recherche Médicale, Paris, France; ⁴Royal Melbourne Hospital, Australia; ⁵Hospital Clinic, University of Barcelona, Institute of Research Josep Carreras, Barcelona, Spain; ⁶Taussig Cancer Center, Cleveland Clinic, Cleveland, OH, USA; ⁷Johns Hopkins University School of Medicine, Baltimore, MD, USA; ⁸Department of Hematology, University of Pennsylvania School of Medicine, and Children's Hospital of Philadelphia, PA, USA; ⁹Osaka University Graduate School of Medicine, Japan; ¹⁰Duke University Medical Center, Durham, NC, USA; ¹¹Alexion Pharmaceuticals, Inc., Cheshire, CT, USA; and ¹²Department of Haematology, St James' University Hospital, Leeds, UK

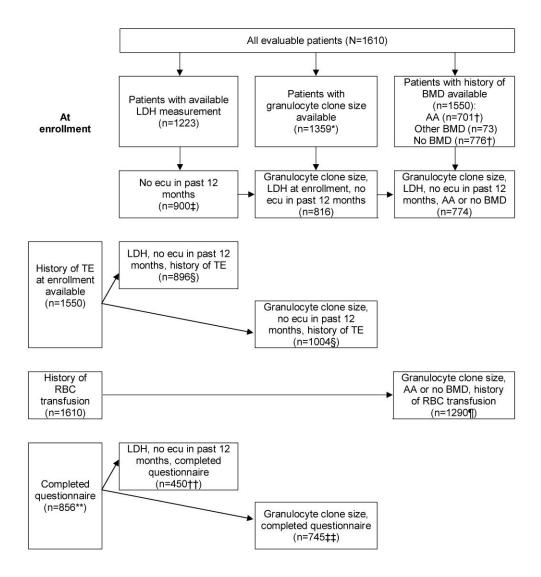
©2014 Ferrata Storti Foundation. This is an open-access paper. doi:10.3324/haematol.2013.093161 Manuscript received on June 12, 2013. Manuscript accepted on January 29, 2014. Correspondence: peter.hillmen@nhs.net

Continent/Country	Number of patients	Percentage of patients (N=1610)
Europe (n=1203)		
United Kingdom	295	18.3
Germany	221	13.7
France	184	11.4
Russia	116	7.2
Spain	114	7.1
The Netherlands	92	5.7
Italy	54	3.4
Sweden	32	2.0
Belgium	26	1.6
Denmark	26	1.6
Switzerland	18	1.1
Finland	13	0.8
Austria	7	0.4
Norway	4	0.3
Luxembourg	1	0.1
North America (n=286)		
United States	275 ^a	17.1
Canada	11	0.7
Australasia (n=75)		
Australia	63	3.9
New Zealand	12	0.8
Asia (n=30)		
Taiwan	22	1.4
South Korea	5	0.3
Japan	3	0.2
Central/South America (n=16)		
Argentina	11	0.7
Mexico	4	0.3
Chile	1	0.1

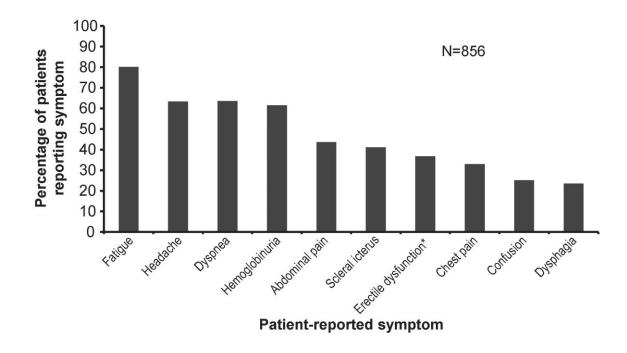
Supplementary Table S1. Participating countries enrolling patients into the registry as of June 30, 2012.

^aIncludes 1 patient from Puerto Rico.

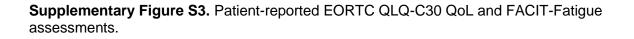
Supplementary Figure S1. Number of patients included in each assessment.

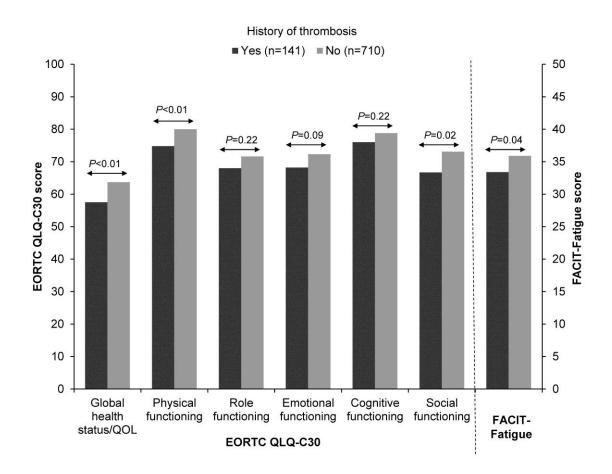


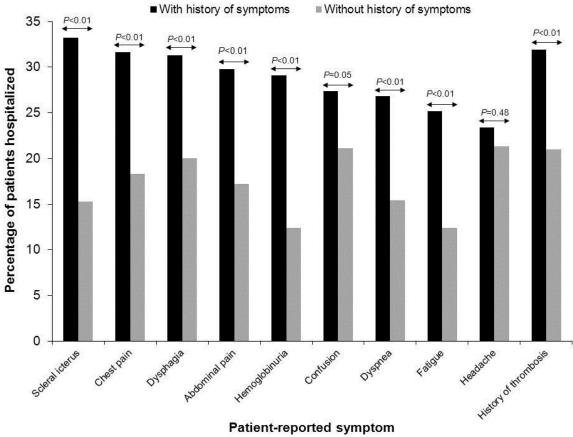
*Table 3; †Table 2; ‡Table 1; §Figure 2A; ¶Figure 2B; **Supplementary Figure S2; ††Figure 3B; ‡‡Figure 3A. **Supplementary Figure S2.** Patients reporting PNH-related symptoms on baseline questionnaire.



^{*}Male patients only, n=410.







Supplementary Figure S4. Percentage of patients hospitalized in the 6 months prior to baseline questionnaire by patient-reported symptom.

Patient-reported symptom